





# Improving food quality and safety by developing innovative antimicrobial packaging activated with natural bioactive compounds

Poscente V.<sup>1,2</sup>, Zoani C.<sup>1</sup>, Di Gregorio L.<sup>1</sup>, Visca A.<sup>1</sup>, Clagnan E.<sup>1</sup>, Costanzo M.<sup>1</sup>, Del Fiore A.<sup>1</sup>, Aracri B.<sup>1</sup>, Garavaglia L.<sup>3</sup>, Salvadori F.<sup>3</sup>, Mustatea G.<sup>4</sup>, Ungureanu E.<sup>4</sup>, Belc N.<sup>4</sup>, Bernini R.<sup>2</sup>, Bevivino A.<sup>1</sup>


<sup>1</sup> ENEA, Italian National Agency for New Technologies, Energy and Sustainable Economic Development; Biotechnologies and Agroindustry Division, Rome, Italy; <sup>2</sup> University of Tuscia, Department of Agriculture and Forest Sciences, Viterbo, Italy; <sup>3</sup> I.L.P.A. Group, Valsamoggia, Italy <sup>4</sup> IBA Bucharest, National Research and Development Institute for Food Bioresources, Bucharest, Romania

## **Background and Aim**

grows for safe and eco-friendly food preservation demand As technologies, antimicrobial packaging offers a promising solution for extending food **freshness** and reducing **spoilage**.



This study investigated packaging functionalised with natural compounds - chitosan, nisin, and carvacrol at different concentrations- to preserve Italian "Favette" strawberries. Five treatments were tested over 12 days to assess their effectiveness in preventing microbial growth and preserving food quality.



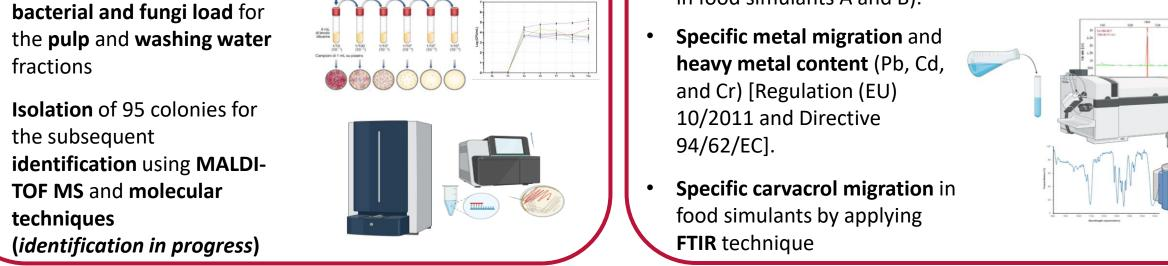
## **Methods**



**Control:** non-functionalised PAD (traditionally used) **AP 1:** Chitosan 1% + Nisin 1% **AP 2:** Chitosan 1% + Carvacrol 1% **AP 3:** Chitosan 1% + Carvacrol 2% **AP 4:** Chitosan 1% + Carvacrol 1% + Nisin 1% **AP 5:** Company combination

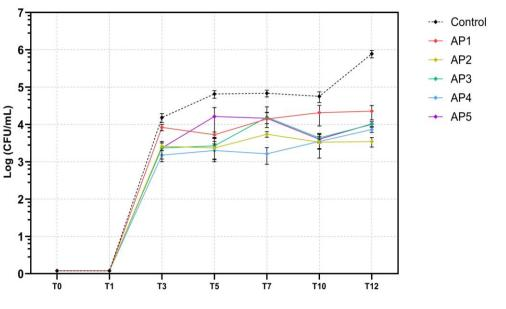
**Chemical characterisation of PADs** 

**Overall migration** of components from the antimicrobial films (absorbent **PADs** and **BOPP**) and trays (**PET**) into aqueous simulants in accordance with EU regulations (OM<sub>1</sub> conditions in food simulants A and B).



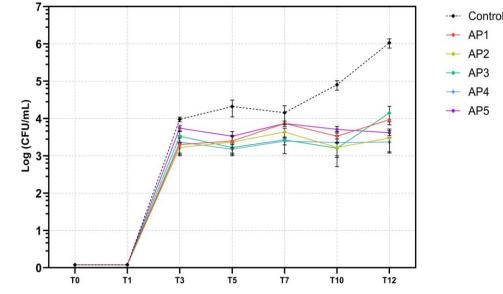
## Results

### **Total food associated bacteria**



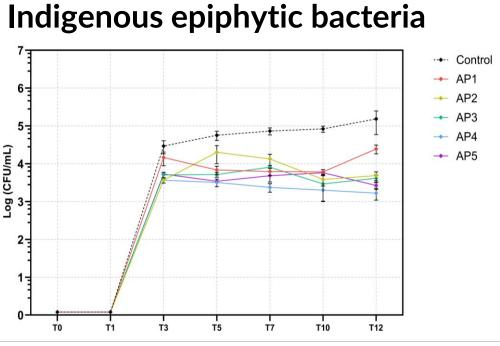
- There is a growth increase from T1, and the control consistently displays higher bacterial loads, particularly toward T10-T12, indicating that the AP treatments are effectively limiting bacterial growth.
- Among the AP treatments, **AP2 and AP4 show** greater efficacy, as they maintain the lowest bacterial counts until T12.

### **Total food associated fungi**




- The treatments display a more pronounced effect. The control shows a progressive increase in fungal counts, especially between T7 and T12, highlighting the impact of the AP treatments in controlling fungal proliferation.
- Again, AP2 and AP4 show the most effective results, with consistently lower fungal loads compared to the control.

## Microbiological analyses of strawberries' pulp and washing water



- The control exhibits consistently higher bacterial levels, especially toward T10 and T12, suggesting that **the absence** of treatment results in greater bacterial proliferation.
- Among the treatments, **AP4 and AP5 appear to be more** effective in reducing bacterial growth compared to the other treatments



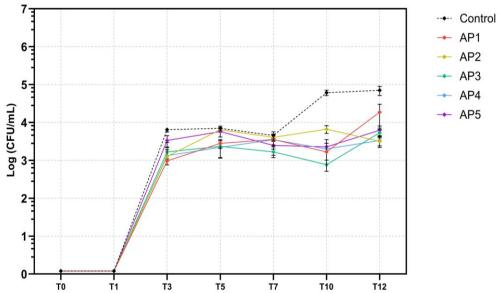
**95 isolates** from strawberries **pulp** and washing water for the subsequent identification  $\rightarrow$  30% v/v glycerol stocks

## **Overall and specific migration tests in food simulants**

I. Overall migration results

### **III.** Heavy metal content results

## Indigenous epiphytic fungi



- The control demonstrates a significantly higher fungal load, particularly at T10 and T12.
- The **AP** treatments seem to have an **evident** antimicrobial impact, with AP2 and AP4 showing better performance in maintaining lower fungal counts by the final sample time.

Sample	<b>Overall migration Value (± SD)</b>			
	Simulant A	Simulant B		
Control AP	$2.15\pm0.21$	$6.35\pm0.35$		
Sample 1	$4.55\pm0.21$	$7.15\pm0.21$		
Sample 2	$2.05\pm0.21$	$5.90\pm0.42$		
Sample 3	$1.85 \pm 0.21$	$5.80 \pm 0.42$		
Sample 4	$2.10\pm0.14$	$7.0 \pm 0.42$		
Sample 5	$2.50\pm0.14$	$6.60\pm0.28$		
BOPP foil	$0.55\pm0.07$	$0.75\pm0.07$		
PET tray	$0.63\pm0.06$	$1.13 \pm 0.06$		

### II. Heavy metal migration results

Element	Control AP	Sample 1	Sample 2	Sample 3	Sample 4	Sample 5	<b>BOPP</b> foil	PET tray
Ba	0.00056	0.01139	0.00164	0.00051	0.00225	0.00174	0.00379	0.00457
Со	0.00041	< 0.00003	0.00037	0.000375	0.00042	0.00037	0.00015	< 0.00003
Cu	0.00042	0.00233	< 0.00004	< 0.00004	0.00042	0.00013	0.00133	0.00108
Zn	0.00006	0.00070	< 0.00004	< 0.00004	0.00526	0.00820	0.01465	0.00407
Mn	0.00375	0.00235	0.00304	0.00285	0.00419	0.00387	0.00205	0.00296
Ni	0.00205	< 0.00006	0.00186	0.00202	0.00315	0.00245	0.00149	< 0.00006
Li	< 0.00008	0.00052	< 0.00008	< 0.00008	< 0.00008	< 0.00008	0.00014	< 0.00008
Fe	< 0.00006	< 0.00006	< 0.00006	< 0.00006	< 0.00006	< 0.00006	< 0.00006	< 0.00006
Pb	0.00184	0.0054	0.00171	0.00108	0.00284	< 0.00100	< 0.00100	< 0.00100
Cd	< 0.00100	< 0.00100	< 0.00100	< 0.00100	< 0.00100	< 0.00100	< 0.00100	< 0.00100
Cr	< 0.00100	< 0.00100	< 0.00100	< 0.00100	< 0.00100	< 0.00100	< 0.00100	< 0.00100
Sb	0.00022	0.00015	< 0.00003	0.00006	0.00017	< 0.00003	0.00005	0.00217

Plastic materials and articles shall not transfer their constituents to food simulants (A: Ethanol 10%, B: Acetic acid 3%) in quantities exceeding **10 mg/dm<sup>2</sup>** of food contact surface (EU Regulation no. 10/2011).

OM1 testing conditions (10 days at 20°C)

All the results were lower than the overall migration limit of  $10 \text{ mg/dm}^2$ for both food simulants used.

> According to the (EU) Regulation no. 10/2011 (Annex II), the imposed limit of the tested metals are:

> > **Ba** < 1 mg/kg, **Co** < 0.05 mg/kg, **Cu** < 5 mg/kg, **Zn** < 5 mg/kg, **Mn** < 0.6 mg/kg, **Ni** < 0.02 mg/kg, Li < 0.6 mg/kg, Fe < 48 mg/kg, Sb < 0.04 mg/kg.

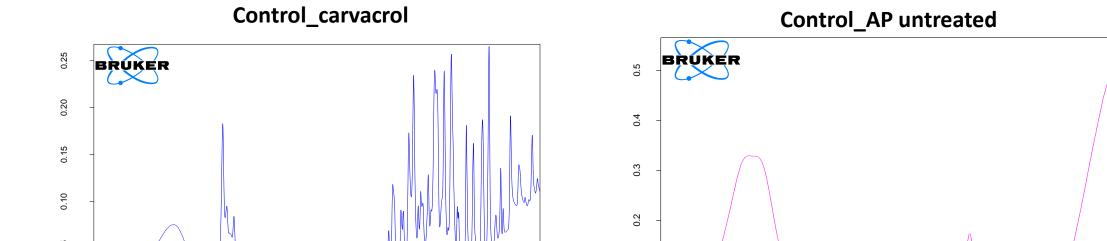
The results obtained are in compliance with the EU Regulation

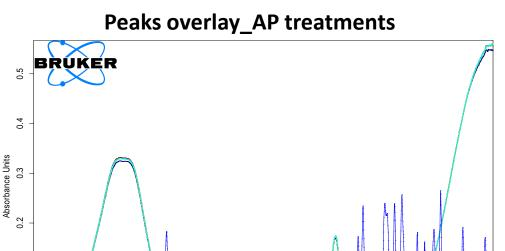
Sample	$Pb \pm SD$	$Cd \pm SD$	Cr (total)
<b>Control AP</b>	$0.442\pm0.014$	$0.012\pm0.001$	$7.156\pm0.165$
Sample 1	$2.788\pm0.003$	$0.007 \pm 0.0002$	$0.987 \pm 0.003$
Sample 2	$0.364\pm0.002$	$0.011 \pm 0.0006$	$6.095\pm0.110$
Sample 3	$0.259\pm0.010$	$0.011 \pm 0.0007$	$11.937\pm0.048$
Sample 4	< 0.001	< 0.001	< 0.001
Sample 5	$0.105\pm0.002$	$0.009 \pm 0.0002$	$10.096 \pm 0.697$
Bopp foil	$0.165 \pm 0.004$	$0.007 \pm 0.0005$	$1.005 \pm 0.015$
PET tray	$0.325 \pm 0.001$	$0.007 \pm 0.0002$	$0.704 \pm 0.020$

Directive 94/62/EC: The sum of concentration levels of Pb, Cd, Hg and hexavalent Cr present in packaging or packaging components shall not exceed 100 ppm

The combined levels of Pb, Cd, and Cr are significantly lower than the imposed limit.

## Specific migration test of carvacrol by FT-IR





- The FT-IR spectrum of pure carvacrol serves as the reference standard, exhibiting characteristic peaks that correspond to the molecular vibrations and bonds specific to carvacrol.
- The FT-IR spectrum of the untreated control shows no signals indicative of carvacrol since this sample was not functionalised.
- The **spectra overlays** of the functionalized samples, which were expected to

potentially release carvacrol into the simulant, **showing no significant evidence of** the characteristic carvacrol peaks.

The carvacrol did not migrate into the simulant indicating that the AP retained the carvacrol effectively, preventing its release into the external medium.

## Conclusions

The results of the present study underscore the potential of AP4 as a promising active packaging solution, offering both extended shelf-life and compliance with food safety regulations:

- The active PADs developed successfully extended the shelf-life of strawberries up to 12 days compared to the control
- Among the treatments, AP2 and AP4 appear more effective in limiting bacterial and fungi proliferation
- Although microbiological analyses show promising results for the AP2 treatment, the incorporation of carvacrol alone **results in a greater sensory impact** on the product
- Migration tests further confirmed that both global and specific migration of metals followed the limits, ensuring the safety of the AP materials for food contact
- FT-IR analysis demonstrated that no carvacrol migrated into the simulant, as no characteristic carvacrol peaks were detected in the functionalized samples.

This work was supported by ILIP S.r.I and has received funding from the European Commission—NextGenerationEU programme under the National Recovery and Resilience Plan (NRRP), Mission 4 "Education and Research," Component 2 "From research to business:" Project ON Foods—Research and innovation network on food and nutrition Sustainability, Safety and Security— Working ON Foods, Project code PE00000003, CUP 183C22001790001, Investment 1.3 creation of "Partnerships extended" to universities, research centers, companies for the financing of basic research projects".

### Yan, M.R.; Hsieh, S.; Ricacho, N. Innovative Food Packaging, Food Quality and Safety, and Consumer Perspectives. Processes 2022, 10, doi:10.3390/pr10040747.

Perdones, A.; Escriche, I.; Chiralt, A.; Vargas, M. Effect of chitosan-lemon essential oil coatings on volatile profile of strawberries during storage. Food Chem. 2016, 197, 979-986, doi:10.1016/j.foodchem.2015.11.054.

Sharma, S.; Barkauskaite, S.; Jaiswal, A.K.; Jaiswal, S. Essential oils as additives in active food packaging. Food Chem. 2021, 343, 128403, doi:10.1016/j.foodchem.2020.128403.

Barbosa, A.A.T.; Mantovani, H.C.; Jain, S. Bacteriocins from lactic acid bacteria and their potential in the preservation of fruit products. Crit. Rev. Biotechnol. 2017, 37, 852-864, doi:10.1080/07388551.2016.1262323.